

Massachusetts Library Data

Automated Resource Sharing Networks Report

FY2016 (July 1, 2015- June 30, 2016)

Distributed: December, 2017

Massachusetts Board of Library Commissioners

Mary Ann Cluggish, Chairman N. Janeen Resnick, Vice-Chairman Roland Ochsenbein, Secretary

Carol Caro George T. Comeau, Esq. Mary Kronholm Francis R. Murphy Gregory J. Shesko, Chairman Alice M. Welch

Prepared with LSTA funds

Preparation of this report was supported in part by the Institute of Museum and Library Services. However, the opinions expressed herein do not necessarily reflect the position or policy of that agency, and no official endorsement by that agency should be inferred.

Introduction

The Automated Resource Sharing Networks Report, FY2016 displays data submitted by nine automated resource sharing networks serving libraries in Massachusetts.

With this report we present data about the automated resource sharing networks in one consistent format. Please note that some of the data reflects activity during fiscal year 2016 (July 1, 2015-June 30, 2016) while other data is reported as a snapshot as of June 30, 2016.

We assess annually the usefulness of the data presented here, we will consider adding or deleting data elements based on feedback from the networks, the Board, and the library community.

We welcome your comments.

Paul Kissman, Library Information Systems Specialist Rachel Masse, Assistant to the Director

Dianne L. Carty, Director Massachusetts Board of Library Commissioners 98 North Washington Street, Suite 401, Boston, MA 02114 1-800-952-7403 or 617-725-1860 www.mass.gov/mblc

Massachusetts Library Data: Automated Resource Sharing Networks Report FY2016 (July 1, 2015 - June 30, 2016)

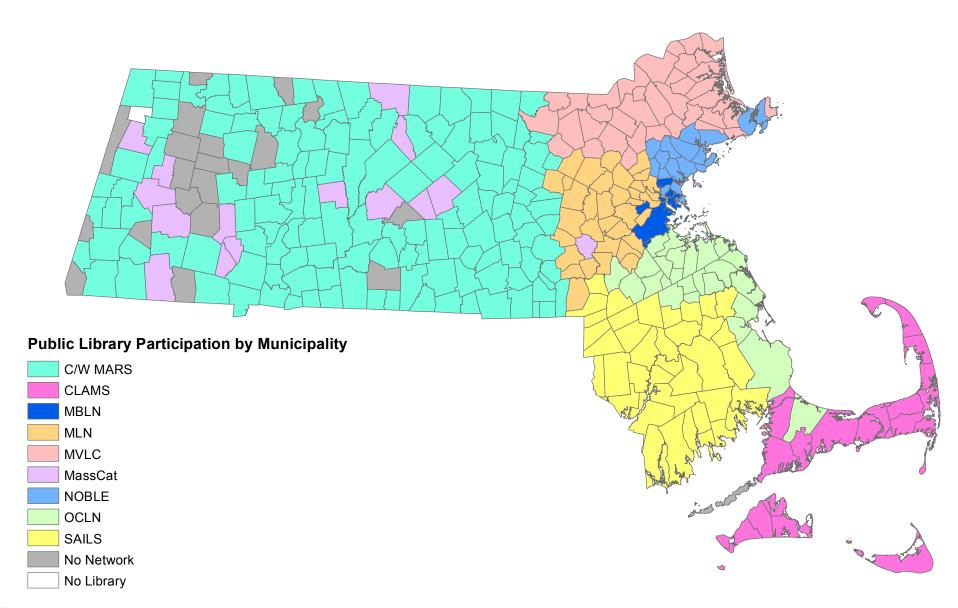
Distributed: December, 2017

Automated Resource Sharing Networks Report FY2016 (July 1, 2015 - June 30, 2016)

Table of Contents

Network Address List	1
Network Membership	2
Total Operating Income	3
Erate Income	4
Total Operating Expenditures	5
Network Telecommunication Expenditures	6
Capital Revenue & Expenditures	7
Circulation Information	8
Resource Sharing Information.	9
Staffing	10
Member Services Provided	11-12
Appendix A - Charts and Tables	
A-1, Network Membership by Type as of June 30, 2016	
A-2, FY2016 Network Operating Income by Source	
A-3, Network Operating Income by Source, FY2012- FY2016	15
A-4, FY2016 Network Operating Expenditures by Type as Percentage of Whole	16
A-5, Network Operating Expenditures by Type, FY2012 - FY2016	17
A-6, Circulation, FY2013- FY2016	18
A-7, Total eBook & Audio Book Circulation, FY2012-2016	19
A-8, Total Items Lent via Networks, FY2012-2016	20
A-9, Capital Expenditures-FY2012 - FY2016	21
A-10, Staffing Table-FY2012 - FY2016	22
Appendix B - Definitions for Networks Data	23
Appendix C - List of Network Members	29

Massachusetts Board of Library Commissioners Public Library Participation in Automated Resource Sharing Networks



NETWORK ADDRESS LIST AS OF JUNE 30, 2016

Cape Libraries Automated Materials Sharing, Inc. (CLAMS)

Gayle Simundza, Admininstrator

270 Communication Way, Unit 4E/4F, Hyannis, MA 02601

Phone: (508) 790-4399 Fax: (508) 771-4533

FY16 President: Kathleen Mahoney, Mashpee Public Library

Vendor Info: Innovative Interfaces, Sierra 2.3

C/W MARS, Inc.

Tim Spindler, Administrator

67 Millbrook Street, Suite 201, Worcester, MA 01606

Phone: (508) 755-3323 Fax: (508) 755-3721

FY16 President: Karen Demers, Wilbraham Public Library

Vendor Info: Equinox, Evergreen 2.10.7

Fenway Libraries Online (FLO)

Walter Stine, Administrator

550 Huntington Avenue, Boston, MA 02115

Phone: (617) 442-2384

FY16 President:

Richard Kaplan, MCPHS University, Henrietta DeBenedictis Library

Vendor Info: Ex Libris, Voyager 9.1.1

Metro-Boston Library Network (MBLN)

Anna Fahey-Flynn, Administrator

Boston Public Library

700 Boylston Street, Boston, MA 02116

Phone: (617) 859-2385 Fax: (617) 236-4306

FY16 President: Not Applicable

Vendor Info: Innovative Interfaces, Inc., Polaris 5.2.199

Minuteman Library Network (MLN)

Susan McAlister, Administrator

10 Strathmore Road, Natick, MA 01760

Phone: (508) 655-8008 Fax: (508) 655-1507

FY16 President: Edward Burke, Dean College, E. Ross Anderson Library Vendor Info: Innovative Interfaces, Sierra Library Services Platform 2.2.0_6

Merrimack Valley Library Consortium (MVLC)

Eric Graham, Executive Director

4 High Street, Suite 175, North Andover, MA 01845

Phone: (978) 557-1050 Fax: (978) 557-8101

FY16 President: Diane Giarrusso, Tewksbury Public Library

Vendor Info: Evergreen 2.9.0

North of Boston Library Exchange (NOBLE)

Ronald Gagnon, Executive Director

26 Cherry Hill Drive, Danvers, MA 01923 Phone: (978) 777-8844 Fax: (978) 750-8472

FY16 President: Alan Thibeault, Peabody Institute Library, Danvers

Vendor Info: Evergreen 2.9

Old Colony Library Network (OCLN)

David Slater, Administrator

220 Forbes Road, Suite 401, Braintree, MA 02184 Phone: (781) 794-2513 Fax: (781) 794-2517

FY16 President: Mark Lague, Canton Public Library Vendor Info: SirsiDynix, Unicorn Symphony 3.5

SAILS, Inc.

Deborah Conrad, Administrator

10 Riverside Drive, Suite 102, Lakeville, MA 02347

Phone: (508) 946-8600 Fax: (508) 946-8605

FY16 President:

Melissa Campbell, Plainville Public Library Vendor Info: Sirsi-Dynix, Symphony, 3.5.0.0

NETWORK MEMBERSHIP AS OF JUNE 30, 2016

					Members	/ Sites	5				Mei	Membership Type			
NETWORK	Publi	Public		School		Academic		Special		1	Full	Mininet	Associate		
CLAMS	33 /	37	0 /	0	1 /	1	1 /	0	35 /	38	35	0	0		
C/W MARS	139 /	163	0 /	0	10 /	11	1 /	1	150 /	175	57	93	0		
FLO	0 /	0	0 /	0	9 /	13	1 /	2	10 /	15	10	0	0		
MBLN	3 /	28	2 /	23	2 /	2	1 /	1	8 /	54	8	0	0		
MLN	36 /	54	0 /	0	7 /	8	0 /	0	43 /	62	43	0	0		
MVLC	36 /	39	0 /	0	0 /	0	0 /	0	36 /	39	36	0	0		
NOBLE	17 /	22	1 /	1	9 /	12	1 /	1	28 /	36	26	0	2		
OCLN	26 /	35	0 /	0	3 /	5	0 /	0	29 /	40	29	0	0		
SAILS	38 /	47	21 /	21	2 /	5	1 /	1	62 /	74	62	0	0		
TOTAL	328 /	425	24 /	45	43 /	57	6 /	6	401 /	533	306	93	2		

TOTAL OPERATING INCOME FOR FY2016

	Membe	er Fees		MBLC	Funds			
				+	+	=		
NETWORK	Basic Fees	Elective Fees †	Telecomm *	Resource Sharing	Small Libs/Nets§	Total MBLC Funds	Other Sources	Total Operating Income
CLAMS	\$744,856	\$65,868	\$25,906	\$58,342	\$18,100	\$102,348	\$13,409	\$926,481
C/W MARS	\$2,241,915	\$24,024	\$125,177	\$167,636	\$197,219	\$490,032	\$36,225	\$2,792,196
FLO	\$470,067	\$12,400	\$5,100	\$56,889		\$61,989	\$96,273	\$640,729
MBLN	\$690,763	\$345	\$59,623	\$125,825		\$185,448	\$886,515	\$1,763,071
MLN	\$2,311,021	\$3,344	\$44,239	\$146,239	\$8,500	\$198,978	\$7,517	\$2,520,860
MVLC	\$1,272,882	\$24,450	\$27,500	\$79,494	\$36,250	\$143,244	\$170,497	\$1,611,073
NOBLE	\$1,269,303	\$133,257	\$26,118	\$112,941		\$139,059	\$15,018	\$1,556,637
OCLN	\$873,344	\$0	\$28,802	\$73,469	\$2,550	\$104,821	\$7,574	\$985,739
SAILS	\$858,801	\$137,198	\$16,887	\$82,855	\$18,500	\$118,242	\$118	\$1,114,359
TOTAL	\$10,732,952	\$400,886	\$359,352	\$903,690	\$281,119	\$1,544,161	\$1,233,146	\$13,911,145

^{*}The Massachusetts Library System received \$13,581 to support telecomm for non-network libraries, for a program total of \$372,933

[§] The Massachusetts Library System received \$6,750 from Account 7000-9506 for a total Small Libraries in Networks amount of \$287,869.

[†]NOBLE Elective Fees includes \$42,803 for additional shared OverDrive contributions.

NETWORK	Erate Funding	Erate Discount %
CLAMS	\$ 9,343	54%
C/W MARS	\$ -	#N/A
FLO	#N/A	#N/A
MBLN	\$ 86,400	80%
MLN	\$ -	#N/A
MVLC	\$ 21,752	44%
NOBLE	\$ -	#N/A
OCLN	\$ -	#N/A
SAILS	\$ 7,347	46%
TOTAL	\$ 115,499	

^{*}As reported on FY2016 Telecommunications Expenditure Summary Report. Total E-Rate funds actually received during the fiscal year may not agree with the E-Rate Funding Commitment for that year. Discount percentages from Schools and Libraries Division

TOTAL OPERATING EXPENDITURES FOR FY2016

NETWORK	Staff	Admin. Support	Telecomm*	ILS Hardware/ Software Maint.	Telecomm. Hardware/ Software Maint.	Database Licensing	Shared eBook/ Audiobook	Bibliographic Services	Other Operating	Total Operating
CLAMS	\$471,072	\$82,841	\$45,926	\$80,976	\$32,721	\$61,630	\$125,946	\$24,916	\$102,907	\$1,028,935
C/W MARS	\$1,532,191	\$221,486	\$228,746	\$106,957	\$15,160	\$53,112	\$466,403	\$103,207	\$97,330	\$2,824,592
FLO	\$297,034	\$114,062	\$6,000	\$53,458	\$3,857	\$1,500	\$31,440	\$7,867	\$48,851	\$564,069
MBLN	\$403,066	\$29,483	\$166,733	\$263,264	\$883,664	\$0	\$0	\$21,656	\$69,339	\$1,837,205
MLN	\$1,173,953	\$170,885	\$70,037	\$231,761	\$25,816	\$60,696	\$472,866	\$127,016	\$215,199	\$2,548,229
MVLC	\$845,635	\$134,213	\$43,335	\$49,548	\$86,515	\$52,175	\$91,215	\$66,164	\$57,026	\$1,425,826
NOBLE	\$910,397	\$178,347	\$40,349	\$52,101	\$21,556	\$150,624	\$139,803	\$50,532	\$90,883	\$1,634,592
OCLN	\$556,567	\$120,134	\$50,861	\$113,456	\$50,885	\$162,397	\$117,004	\$58,081	\$32,869	\$1,262,254
SAILS	\$508,129	\$84,178	\$33,513	\$189,199	\$9,046	\$29,377	\$124,556	\$48,784	\$28,540	\$1,055,322
TOTAL	\$6,698,044	\$1,135,629	\$685,500	\$1,140,720	\$1,129,220	\$571,511	\$1,569,233	\$508,223	\$742,944	\$14,181,024

^{*}Expenditutes after E-rate discounts applied

NETWORK TELECOMMUNICATION EXPENDITURES FOR FY2016*

NETWORK	Shared Internet Access	Remote-to-Host	Total Telecommunication Expenditures
CLAMS	\$1,356	\$44,570	\$45,926
C/W MARS	\$19,490	\$209,256	\$228,746
FLO	\$6,000	\$0	\$6,000
MBLN	\$22,733	\$144,000	\$166,733
MLN	\$18,600	\$51,437	\$70,037
MVLC	\$11,214	\$32,121	\$43,335
NOBLE	\$12,509	\$27,840	\$40,349
OCLN	\$2,784	\$48,077	\$50,861
SAILS	\$2,568	\$30,945	\$33,513
TOTAL	\$97,254	\$588,246	\$685,500

^{*}Expenditures after E-Rate discounts applied.

CAPITAL REVENUE & EXPENDITURES FOR FY2016

NETWORK	Capital Revenue	MBLC Funds Infrastructure	Capital Expenditures	Capital Improvement Fund
CLAMS	\$0	\$13,831	\$86,413	\$305,617
C/W MARS	\$36,690	\$35,658	\$61,331	\$1,055,549
FLO	\$0	\$9,999	\$51,848	\$1,253,376
MBLN	\$0	\$15,164	\$0	\$0
MLN	\$28,974	\$17,830	\$79,254	\$408,776
MVLC	\$49,553	\$13,998	\$1,750	\$278,678
NOBLE	\$0	\$13,332	\$162,501	\$931,625
OCLN	\$0	\$14,165	\$60,695	\$612,958
SAILS	\$0	\$18,997	\$6,173	\$539,000
TOTAL	\$115,217	\$152,974	\$509,965	\$5,385,579

CIRCULATION INFORMATION FOR FY2016

NETWORK	Total Circulation	Total eBook Circulation	Total eBook section Circulation	Total Downloadable Audio Circulation	Total Downloadable Video Circulation	Overdrive Advantage Circulation
CLAMS	3,114,843	200,475	0	64,477	206	NO
C/W MARS	12,054,973	787,162	0	225,800	5,375	NO
FLO	178,105	7,547	0	0	0	NO
MBLN	4,139,041	859,052	6,453	324,653	409	NO
MLN	14,669,083	672,492	0	238,821	8,741	YES
MVLC	5,540,647	143,942	175,157	64,402	1,106	NO
NOBLE	3,291,520	127,458	0	52,268	0	NO
OCLN	4,905,648	247,152	0	81,576	1,692	YES
SAILS	3,749,917	278,297	0	54,267	806	YES
TOTAL	51,643,777	3,323,577	181,610	1,106,264	18,335	

RESOURCE SHARING INFORMATION AS OF JUNE 30, 2016

	Bibliograph	ic Database		Electronically I	Facilitated ILLs		
NETWORK	Number of Titles*	Number of Items	Network Transfers†	URSA & ComCat§	Point-to-Point	Total ILLs	
CLAMS	576,147	1,753,730	487,182	3,384	476	491,042	
C/W MARS	1,797,432	8,468,808	1,531,599	7,763	0	1,539,362	
FLO	1,209,945	1,417,825	2,034	1,690	0	3,724	
MBLN	4,267,155	6,483,630	73,988	4,381	11	78,380	
MLN	1,478,728	6,324,160	1,888,561	13,509		1,902,070	
MVLC	904,655	3,188,072	649,183	4,971		654,154	
NOBLE	1,212,312	4,770,118	303,773	5,113	2,842	311,728	
OCLN	1,018,498	4,948,304	426,342	5,144	17	431,503	
SAILS	1,052,982	3,663,334	599,662	9,034	104	608,800	
TOTAL	13,517,854	41,017,981	5,962,324	54,989	3,450	6,020,763	

^{*} Title counts do not include bibliographic records for a single library's use.

[†] FY2016 Network Transfer count excludes renewals where possible. Some network system software cannot distinguish certain types of renewals from the original loan.

[§] FY2016 Commonwealth Catalog (ComCat) reported lends may be low compared to actual lends due to the element used to system report used at that time.

STAFFING AS OF JUNE 30, 2016

NETWORK	Number of Staff	Hours Worked Per Week by all Staff	FTE (35 hrs/wk)
CLAMS	7	227	6.5
C/W MARS	19	673.5	19.2
FLO	3	105	3.0
MBLN	6	114	3.3
MLN	14	512.5	14.6
MVLC	10	375	10.7
NOBLE	12	375	10.7
OCLN	6	225	6.4
SAILS	7	245	7.0
TOTAL	84	2,852	81.4

MEMBER SERVICES PROVIDED AS OF JUNE 30, 2016 NUMBER OF PARTICIPATING LIBRARIES

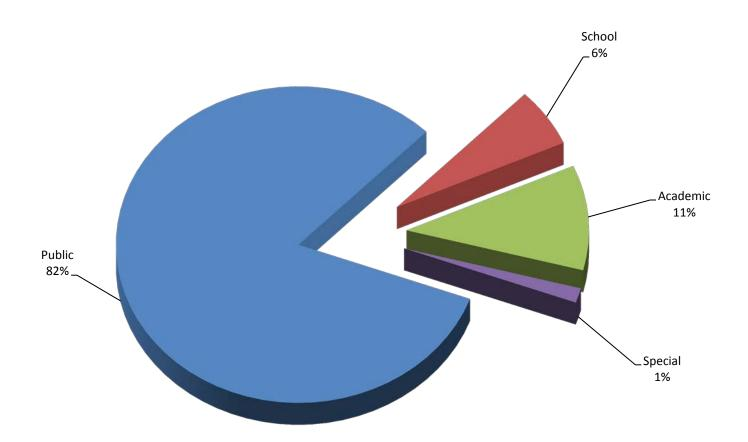
										inuing cation	
		s Access port	Information & Referral	Digital Archiving	Library Home Page	Centralized PC Mgmt.	On-site PC	On-site Advising/	# of Sessions	# of Attendees	Time & Print
NETWORK	Library PC's	Patron PC's	Databases	Services	Hosting	1 C Wight.	support	Consulting	Sessions	Attenuees	Mgmt.
CLAMS								YES	23	90	
C/W MARS	171	49					150	150	182	549	YES
FLO				5					0	0	
MBLN	3	3		5				YES	18	114	
MLN							YES	YES	36	650	
MVLC	36				2		36	36	86	267	YES
NOBLE				16	18		13	YES	20	330	YES
OCLN	18							3	20	23	
SAILS				22	3		33	YES	23	438	YES
									408	2,461	

]	Datab	ase	Licer	ıses				eBooks §				Linking		
		Numl atabas		0	library nly" abases	Share	Shared eBook collections Added in FY2016 Member exclusive purchases								
NETWORK	Networkwide	:	Individual	Networkwide	Individual	Y/N	Total Titles	Total Copies	Titles Added	Copies Added	Y/N	Number of Libraries	OPAC to Online Journals	Online to OPAC	Cataloging
CLAMS	3	/	0	0	/ (YES	17,112	21,237	3,261	3,446	YES	28	YES	NO	YES
C/W MARS	1	/	0	0	/ (YES	167,200	265,584			NO	0	YES	NO	YES
FLO	1	/ 1	08	0	/ (YES	241,476	241,476	38,819	38,819	NO	0	YES	YES	NO
MBLN*	0	/	0	0	/ (NO	0	0	0	0	NO	0	YES	YES	YES
MLN	3	/	5	0	/ 1	YES	29,912	37,811	9,930	11,238	YES	33	YES	YES	YES
MVLC	1	/	0	0	/ (YES	9,618	11,159	1,168	1,534	YES	27	NO	YES	YES
NOBLE	13	/	42	0	/ (YES	10,883	13,824	2,327	3,282	NO	0	NO	NO	YES
OCLN	3	/	0	0	/ (YES	14,006	21,319	3,969	5,590	NO	0	YES	NO	YES
SAILS	2	/	0	0	/ (YES	12,370	21,824	1,993	3,353	YES	28	NO	NO	YES
TOTAL	27	/ 1	55	0	/ 1		502,577	634,234	61,467	67,262		116			

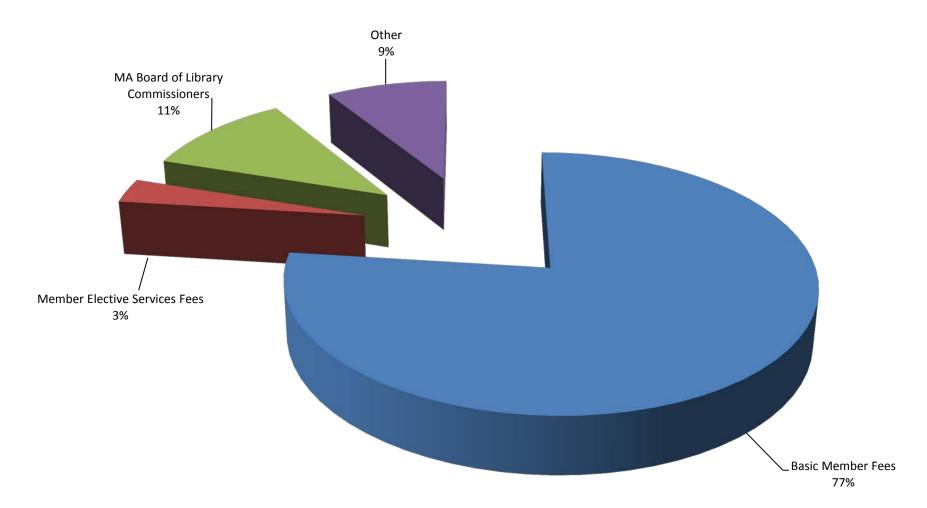
^{*}BPL licensed databases and econtent were reported here in previous years. MBLN is not involved in licensing content.

[§] Does not include eAudiobooks

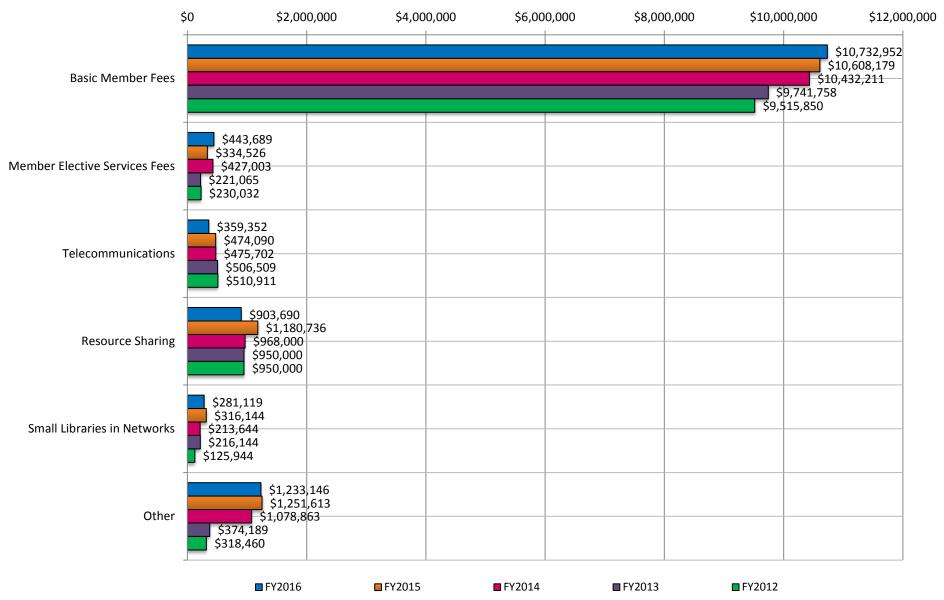
Appendix A-1 Network Membership by Type as of June 30, 2016



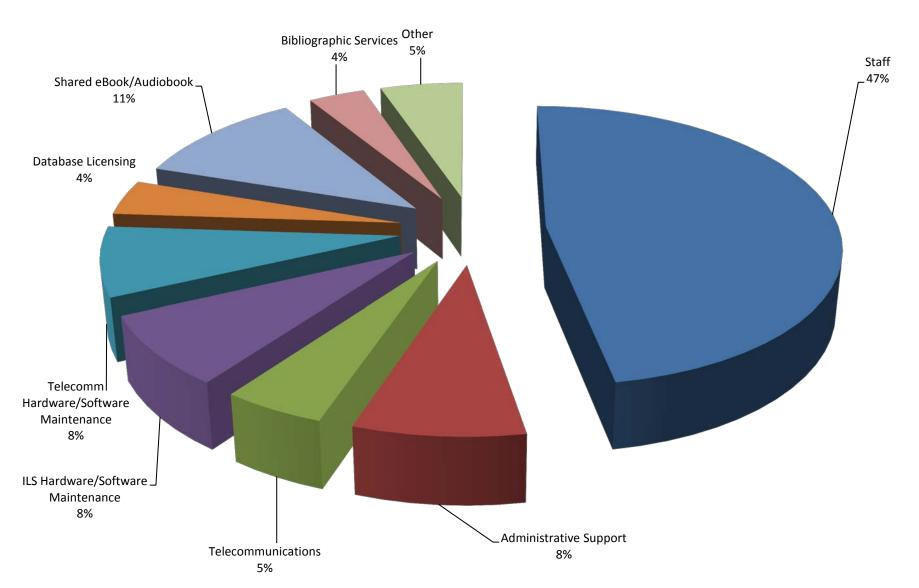
Appendix A-2 FY2016 Network Operating Income by Source



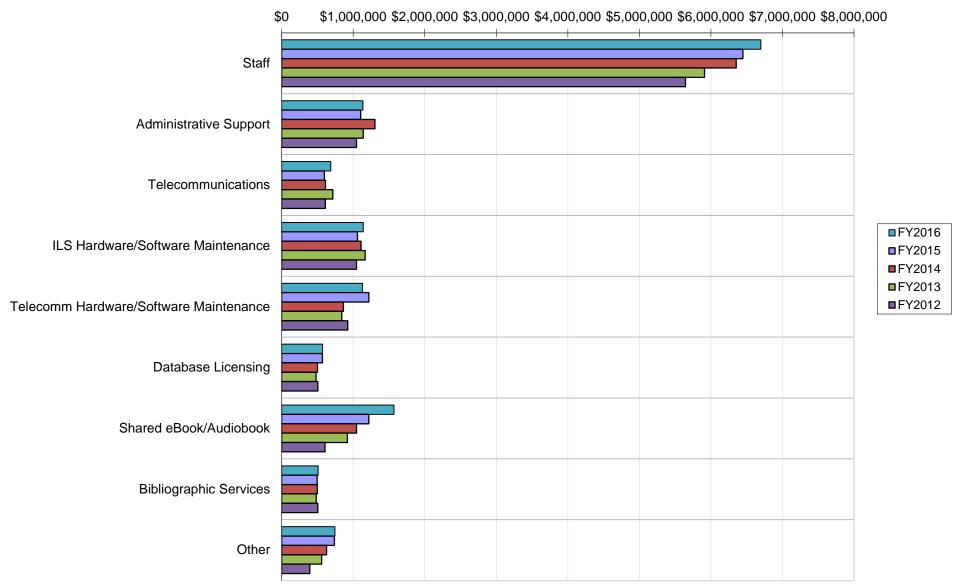
Appendix A-3 Network Operating Income by Source, FY2012 - FY2016



Appendix A-4
FY16 Network Operating Expenditures by Type as Percentage of Whole



Appendix A-5 Network Operating Expenditures by Type, FY2012 - FY2016



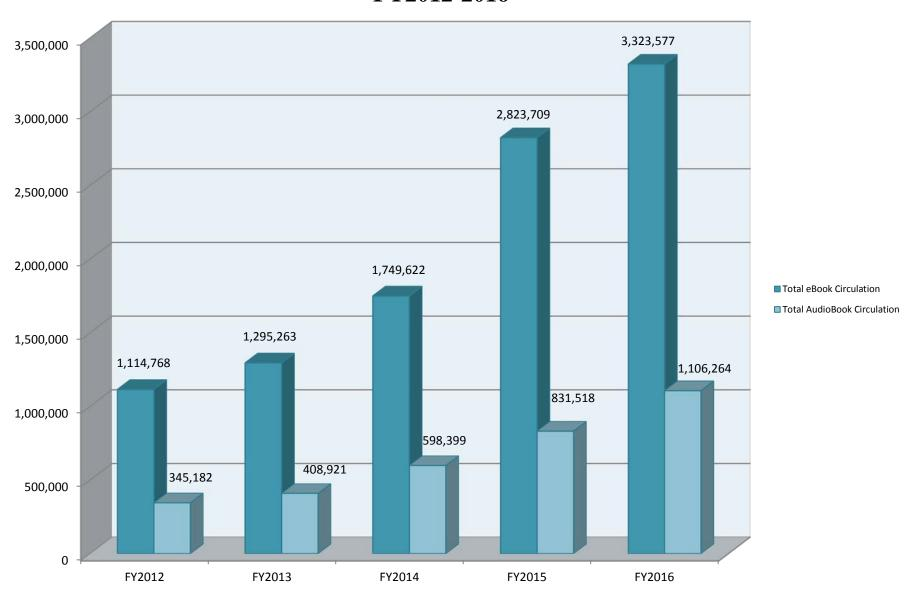
^{*}Shared eBook/Audiobook data not collected before FY2011

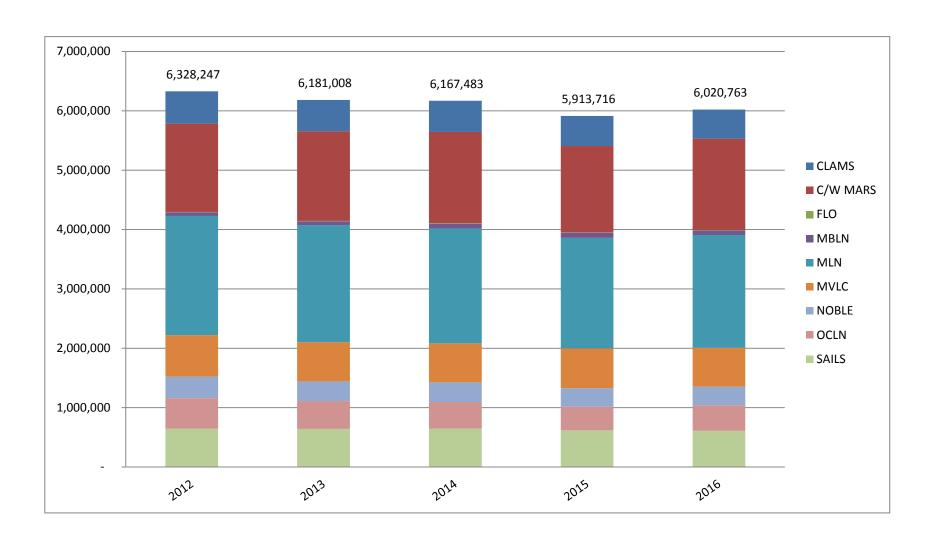
APPENDIX A-6 CIRCULATION FY2013- FY2016

	Total Circulation			Total eBook Circulation					Total Downloadable Audio Circulation					Total Downloadable Video Circulation		
NETWORK	FY13	FY14	FY15	FY16	FY13	FY14	FY15	FY16	FY13	FY14	FY15	FY16	FY13	FY14	FY15	FY16
CLAMS	3,567,960	3,581,955	3,514,737	3,114,843	111,770	144,606	176,996	200,475	29,637	40,763	52,325	64,477	151	64	110	206
C/W MARS	13,395,595	12,937,489	12,415,801	12,054,973	228,017	340,175	431,999	787,162	71,157	113,650	169,052	225,800	1,944	1,080	259	5,375
FLO	241,585	206,726	192,716	178,105	11,030	1,664	17,470	7,547	0	0	0	0	0	0	0	0
MBLN	3,694,546	3,484,009	3,945,660	4,139,041	385,994	500,282	949,044	859,052	132,543	171,846	237,133	324,653	1,074	460	318	409
MLN	16,142,149	15,665,729	15,128,755	14,669,083	203,785	312,573	547,697	672,492	62,428	114,055	179,368	238,821	0	0	4127	8,741
MVLC	6,099,865	5,928,444	5,662,233	5,540,647	81,665	69,609	122,253	122,253	37,963	46,494	53,010	53,010	0	0	444	444
NOBLE	3,294,571	3,585,762	3,393,052	3,291,520	76,492	97,281	112,528	127,458	22,027	31,628	40,633	52,268	0	0	0	0
OCLN	5,572,612	5,381,833	5,073,148	4,905,648	103,327	162,555	180,070	247,152	24,218	42,455	57,533	81,576	0	35	182	1,692
SAILS	4,295,063	4,151,859	4,215,128	3,749,917	93,183	120,877	285,652	278,297	28,948	37,508	42,464	54,267	0	211	627	806
TOTAL	56,303,946	54,923,806	53,541,230	51,643,777	1,295,263	1,749,622	2,823,709	3,301,888	408,921	598,399	831,518	1,094,872	3,169	1,850	6,067	17,673

Shared eBook/Audiobook data not collected before FY2011.

Appendix A-7 Total eBook & Audio Book Circulation FY2012-2016





APPENDIX A-9
CAPITAL EXPENDITURES FY2012-FY2016

	Capital Expenditures							
NETWORK	FY2012	FY2013	FY2014	FY2015	FY2016			
CLAMS	\$25,966	\$37,808	\$206,772	\$78,884	\$86,413			
C/W MARS	\$74,961	\$75,921	\$181,848	\$61,331	\$61,331			
FLO	\$0	\$4,867	\$16,098	\$7,350	\$51,848			
MBLN	\$99,697	\$0	\$100,000	\$14,644	\$0			
MLN	\$72,448	\$4,483	\$282,237	\$97,196	\$79,254			
MVLC	\$83,374	\$18,508	\$23,136	\$44,419	\$1,750			
NOBLE	\$75,642	\$0	\$23,200	\$17,887	\$162,501			
OCLN	\$3,700	\$0	\$90,907	\$158,205	\$60,695			
SAILS	\$0	\$7,500	\$110,119	\$73,878	\$6,173			
TOTAL	\$435,788	\$149,087	\$1,034,317	\$553,794	\$509,965			

APPENDIX A-10 STAFFING FY2012-FY2016

	Number of Staff (head count)					Hours	Worked	l Per W	eek by a	ll Staff	FTE (35 hrs/week)					
NETWORK	FY12	FY13	FY14	FY15	FY16	FY12	FY13	FY14	FY15	FY16	FY12	FY13	FY14	FY15	FY16	
CLAMS	6	7	7	7	7	208	226	227	226	227	5.9	6.5	6.5	6.4	6.5	
C/W MARS	19	21	19	19	19	656	749	673.5	673.5	673.5	18.7	21.4	19.3	19.2	19.2	
FLO	4	4	4	4	3	150	132	140	140	105	4.3	3.8	4	4	3	
MBLN	5	6	6	6	6	88.0	114	114	114	114	2.5	3.3	3.3	3.3	3.3	
MLN	15	15	14	14	14	517.5	517.5	512.5	512.5	512.5	14.8	14.8	14.6	14.6	14.6	
MVLC	10	10	10	10	10	367.5	367.5	375	375	375	10.5	10.5	10.7	10.7	10.7	
NOBLE	12	13	11	12	12	343.5	376.0	365	382	375	9.8	10.7	10.4	10.9	10.7	
OCLN	6	6	6	6	6	225	225	225	225	225	6.4	6.4	6.4	6.4	6.4	
SAILS	7	8	8	8	7	230	365	265	265	245	6.6	7.6	7.6	7.5	7	
TOTAL	84	90	85	86	84	2785.5	3072	2897	2913	2852	79.5	85	82.8	83.0	81.4	

Appendix B—Definitions for Data in the Networks Report, FY2016

Membership- Page 2	
Members	Total number of network members.
Sites	Number of discrete physical buildings served by the network. Includes branch libraries, multiple campuses, and bookmobiles.
Public	One of the 371 Massachusetts public libraries.
Schools	Public or private, K-12 school library or school library media center.
Academic	Library in a public or private college or university, technical school, and medical or law schools.
Special	Library in a business firm (law, sci-tech, consulting group, etc.), professional association, government agency, museum or other organized group; includes profit, not-for-profit, and non-profits.
Full Members	Full participant in the network according to existing rules and procedures of the network.
Mininets	In the C/W MARS network only, a public library serving a population under 10,000 or a school or academic library with a student FTE fewer than 1,000 that receives basic network services at a discounted cost with limited participation in network decision-making.
OLA/Associate	A library with a dedicated online connection to the network central site, that offers Internet access to the public and enters current acquisitions into the network database, but which does not circulate on the network and does not have its own vote.

Operating Income- Page	3
Basic Fees	Fees paid by all members to belong to a network and for services common to all.
Elective Fees	Fees paid by members over and above basic membership fees to cover services only individual libraries choose to receive, such as databases or PC support.
MBLC Funds	State funds provided by the Massachusetts Board of Library Commissioners (MBLC) to offset telecommunications
Telecommunications	costs.
MBLC Funds	State funds provided by the MBLC to offset network resource sharing costs.
Net Resource Sharing	State fullus provided by the MBLC to offset network resource sharing costs.
MBLC Funds Small Libraries in	State (or Federal) funds provided by the MBLC to offset the cost of network membership for certain public
Networks	libraries serving populations of under 10,000.
Other Sources	Any additional sources of income including, but not limited to non-MBLC grants, endowments, gifts, investments, etc.
Total Operating Income	Sum of the network's operating revenues from all its sources.

E-Rate- Page 4	
E-Rate Received	Actual dollar figure of E-Rate discounts received during the fiscal year. This figure might not correspond to the total funding commitments that will have been awarded by the Schools and Libraries Division (SLD) of the Universal Service Administrative Company (USAC) for the corresponding program year. E-Rate program years are one year earlier than state fiscal years (<i>e.g.</i> , E-Rate program year 2014 is equivalent to state FY2016).
E-Rate Discount %	The discount percentage, or range of percentages, for network telecommunications and/or Internet services for which the network has received E-Rate funding.

Operating Expenditures-	Page 5
Staff	Includes salaries and wages before deductions, and benefits for all employees including social security, retirement, medical insurance, life insurance, unemployment insurance and compensation, guaranteed disability income protection, workmen's compensation, tuition, and housing benefits.
Administrative Support	Rent and phone, etc.
Telecommunication	Total amount expended for telecommunications services for central site and connected library outlets.
ILS Hardware/Software Maintenance	Integrated Library Systems hardware/software maintenance. The cost of ongoing annual maintenance contracts for system server(s) (<i>e.g.</i> , database, applications, mail, OPAC) and integrated library system vendor support contracts). Does not include original purchase/lease price.
Telecommunication Hardware/Software Maintenance	Includes the cost of maintenance contracts (<i>e.g.</i> , routers, switches, DSU's, network monitoring services) but not the original purchase/lease price.
Database Licensing	Money paid to vendors for purchase/lease/access for online database licenses for members. For example, Syndetics, OPAC content enhancement services.
Shared eBook/ Audiobook	Money paid to vendors to lease/purchase electronic books for all network members (<i>e.g.</i> , Overdrive/Recorded Books).
Bibliographic Services	Annual fees paid to LYRASIS/OCLC/SkyRiver for bibliographic utility/cataloging and authority work.
Other Operating	MassLNC networks: Include MassLNC "operating expenses" contributions here
Total Operating	Sum of the operating expenditures from the network's budget for personnel, telecommunications, maintenance, licensing, annual fees and other operating expenditures.

Network Telecommunication Expenditures- Page 6					
Shared Internet Access	The annual network expenditures for shared Internet bandwidth required by to/from the network's central site.				
Shared internet Access	Costs are after any E-Rate discounts have been applied. Reported on "Telecommunications Expenditures Report".				
	The total annual cost of network circuits to member library locations, including branches. These circuits may also				
Remote-to-Host	support library Internet access, but must be managed and paid for by the network. Costs are after any E-Rate				
	discounts have been applied. Reported on "Telecommunications Report".				

Network Telecommunication Expenditures The total reported on the 'Telecommunications Report' for each of the telecommunications so Access for the Central Site, Remote-to-Host.	ervice types: Internet
--	------------------------

Capital Expenditures & Revenues- Page 7						
Capital Revenue	Capital revenues include funding received for the purposes of capital projects. Includes LSTA equipment grants and other grant funds actually received (not necessarily the same as the amount awarded) during FY2014.					
Capital Expenditures	Capital expenditures include nonrecurring expenditures for the acquisition of and/or addition to fixed assets. Local accounting practices determine whether a specific item is a capital expense or an operating expense.					
Capital Improvement Fund	From either a dedicated capital improvement line or funds from a "reserve" account that may be used for capital improvements.					

Circulation- Page 8	
Total Circulation	The total annual circulation of all library materials of all types, including renewals. All materials in all formats that are charged out for use outside the library are counted. Interlibrary loan transactions included are only items borrowed for users. Items checked out to another library are not included.
Total Circulation of eBook	The total circulation of eBook content for the network as a whole.
Total eBook <i>section</i> Circulation	Report the total successful requesting of eBook <i>sections</i> (chapters, encyclopaedia entries, from ebrary, Credo Reference et al.)
Total Circulation of Downloadable Audio	The total circulation of downloadable audio for the network as a whole.
Total Circulation of Downloadable Video	The total circulation of downloadable video for the network as a whole.
Overdrive Advantage Circulation	Report whether the eBook or other downloadable circulation totals include copies of Overdrive Advantage titles (or similar). (Yes/No)

Resource Sharing- Page 9						
Number of Titles	Individual bibliographic records in the network's database regardless of the format of the item. Includes MARC records describing electronic content (<i>e.g.</i> , eBooks, licensed periodical titles, downloadable audio and video). Excludes authority control records and community I&R records.					
Number of Items	The number of item or holdings records, regardless of format. Records that reflect periodical holdings are included.					

Electronically Facilitated ILL's Network Transfers	Loan of materials on request between member libraries in a single network. Includes materials loaned to dial access or online affiliate libraries if the request is made through a hold, E-mail, or equivalent method on the network's system, as well as material loaned by member libraries of the network to libraries in other Massachusetts networks if the request is made through a hold, E-mail or equivalent method on the network's system. Transfers within a municipal public library system (<i>i.e.</i> , from branch to branch, branch to main or main to branch) are not included.		
Electronically Facilitated ILL's From Virtual Catalog	Loan of materials requested through the statewide virtual catalog.		
Electronically Facilitated ILL's Point-to-Point	Loan of materials with the transaction taking place directly between the borrowing and lending libraries with no intermediary and not facilitated by the virtual catalog.		
Total ILL's	Total of Network Transfers, From Virtual Catalog, and Point to Point.		

Staffing- Page 10				
Number of Staff	Number of paid staff in all positions (head count).			
Staff hours worked per week by all staff	Total number of hours worked in a typical week by all paid staff.			
FTE (35 hrs. /wk.)	Full-Time equivalency. This is computed by totaling the hours worked in a typical week by all paid staff and dividing by 35.			

Member Services- Page 11			
Wireless Access Support	Indicates whether the network supported wireless access in member libraries for PC's provided by the library.		
Library PC's	indicates whether the network supported wheress access in member noraries for FC's provided by the norary.		
Wireless Access Support	Indicates whether the network supported wireless access in member libraries for PC's provided by library patrons.		
Patron's PC's	indicates whether the network supported wheless access in member noraries for FC's provided by norary patrons.		
Information & Referral	Indicates whether the network hosted a community information and referral database for its members.		
Databases	indicates whether the network nosted a community information and referral database for its members.		
Digital Archiving	Indicates whether the network provided and supported a software application dedicated to digital materials, (image		
Services	collections, audio files, binary files) such as SIRSI Hyperion or dynix "Digital Library."		
Library Home Page	Indicates whether the network provided hosted web sites for member libraries. Does not include template pages		
Hosting	with information on each library (such as hours, phone number). Includes home pages the network allowed the		
Hosting	library to maintain content and/or customize the information on a regular basis.		
Centralized PC Mgmt.	Indicates whether the network used systems management server software or similar applications to monitor or		
	inventory connected workstations in member libraries and/or distribute new versions of client software applications		
_	to member libraries.		

On-site PC support	Indicates whether the network sent out staff or contractual personnel to support connected PC's in member libraries.		
On-site	Indicates whether the network sent out staff or contractual personnel to provide advisory or consulting services in		
Advising/Consulting	the member library.		
Continuing Education	Number of sessions held.		
# Sessions			
Continuing Education	Number of people attending the continuing education sessions.		
# Attendees			
Time & Print	Indicates whether the network provides time or print management for member libraries. (Y/N)		
Management			

Member Services- Page 12				
Database Licenses: Total # of Databases Network-wide	Indicates the number of databases licensed as part of the basic membership fee. Databases were available both remotely and in-library			
Database Licenses: Total # Databases - Individual Libraries	Indicates the number of databases that the network licensed only for a subgroup of members or individual libraries for an added fee. Databases were available both remotely and in-library			
Database Licenses: In-library Only	The number of databases licensed with in-library only access as part of the basic membership.			
Database Licenses: In-Library Only – Individual Libraries	The number of databases licensed with in library-only access for groups of members or individual libraries for an added fee			
eBooks: Shared eBook Collections	Indicates whether the network supported shared eBook collections for members (Y/N)			
eBooks: Shared eBook - Total Titles	The number of shared eBook titles in the network as of June 30.			
eBooks: Shared eBook - Total Copies	The number of shared eBook copies in the network as of June 30.			
eBooks: Added in FY16 Title Added	The number of new shared titles added during the fiscal year.			
eBooks: Added in FY16 - Copies Added	The number of new shared eBook copies added during the fiscal year.			

eBooks: Member Exclusive Purchases	Indicates whether individual member libraries added eBooks not shared network-wide (e.g., Overdrive Advantage collections) (Y/N)	
eBooks: Member Exclusive Purchases – Number of Libraries	The number of libraries that added exclusive purchase titles during the fiscal year.	
Linking: OPAC to Online Journals	Links from OPAC to online journals and databases with full text. Indicates whether the network had links from serials OPAC records to online periodical content.	
Linking: Online databases to OPAC	Indicates whether the network had links from online periodical content in separately subscribed online journals or full text database to its OPAC.	
Cataloging	Indicates whether the network provided cataloging for member libraries. (Y/N)	

APPENDIX C: FY2016 LIST OF NETWORK MEMBERS

Network	Түре	MEMBER NAME
CAPE]	LIBRARIES A	AUTOMATED MATERIALS SHARING
CLAMS	Full	Aquinnah Public Library
CLAMS	Full	Barnstable, Centerville Public Library
CLAMS	Full	Barnstable, Cotuit Library
CLAMS	Full	Barnstable, Hyannis Public Library
CLAMS	Full	Association
CLAMS	Full	Barnstable, Marstons Mills Public Library
CLAMS	Full	Barnstable, Osterville Free Library
CLAMS	Full	Barnstable, Sturgis Library
CLAMS	Full	Barnstable, Whelden Memorial Library
CLAMS	Full	Bourne, Jonathan Bourne Public Library
CLAMS	Full	Brewster Ladies Library
CLAMS	Full	Cape Cod Community College, Wilkens
CLAMS	Full	Library
CLAMS	Full	Chatham, Eldredge Public Library
CLAMS	Full	Chilmark Free Public Library
CLAMS	Full	Dennis, Dennis Memorial Library
		Association
CLAMS	Full	Dennis, Dennis Public Library
CLAMS	Full	Dennis, Jacob Sears Memorial Library
CLAMS	Full	Dennis, South Dennis Public Library
CLAMS	Full	Dennis, West Dennis Free Public Library
CLAMS	Full	Eastham Public Library
CLAMS	Full	Edgartown Free Public Library
CLAMS	Full	Falmouth Public Library
CLAMS	Full	Falmouth, West Falmouth Library, Inc.
CLAMS	Full	Falmouth, Woods Hole Public Library
CLAMS	Full	Harwich, Brooks Free Library
CLAMS	Full	Mashpee Public Library
CLAMS	Full	Nantucket Atheneum
CLAMS	Full	Oak Bluffs Public Library
CLAMS	Full	Orleans, Snow Library
CLAMS	Full	Provincetown Public Library
CLAMS	Full	Tisbury, Vineyard Haven Public Library
CLAMS	Full	Truro Public Library
CLAMS	Full	Wellfleet Public Library
CLAMS	Full	West Tisbury Free Public Library

NETWORK	Түре	MEMBER NAME
CLAMS	Full	Yarmouth Port Library
CLAMS	Full	Yarmouth Town Libraries
		C/W MARS
C/W MARS	Mini-net	Adams Free Library
C/W MARS	Full	Agawam Public Library
C/W MARS	Full	American International College, Shea Memorial Library
C/W MARS	Full	Amherst, Jones Library Inc.
C/W MARS	Full	Anna Maria College, Mondor-Eagen Library
C/W MARS	Mini-net	Ashburnham, Stevens Memorial Library
C/W MARS	Mini-net	Ashby Free Public Library
C/W MARS	Mini-net	Ashfield, Belding Memorial Library
C/W MARS	Mini-net	Athol Public Library
C/W MARS	Full	Atlantic Union College, G. Eric Jones Library
C/W MARS	Full	Auburn Public Library
C/W MARS	Full	Ayer Library
C/W MARS	Mini-net	Barre, Woods Memorial Library
C/W MARS	Full	Belchertown, Clapp Memorial Library
C/W MARS	Full	Bellingham Public Library
C/W MARS	Full	Berkshire Community College, Library
C/W MARS	Mini-net	Berlin Public Library
C/W MARS	Mini-net	Bernardston, Cushman Library
C/W MARS	Full	Blackstone Public Library
C/W MARS	Mini-net	Blandford, Porter Memorial Library
C/W MARS	Mini-net	Bolton Public Library
C/W MARS	Mini-net	Boxborough, Sargent Memorial Library
C/W MARS	Mini-net	Boylston Public Library
C/W MARS	Mini-net	Brookfield, Merrick Public Library
C/W MARS	Mini-net	Buckland Public Library
C/W MARS	Mini-net	Charlemont, Tyler Memorial Library
C/W MARS	Full	Charlton Public Library
C/W MARS	Mini-net	Cheshire Public Library
C/W MARS	Mini-net	Chesterfield Public Library
C/W MARS	Full	Chicopee Public Library
C/W MARS	Mini-net	Clarksburg Town Library

NETWORK	Түре	MEMBER NAME
C/W MARS	Full	Clinton, Bigelow Free Public Library
C/W MARS	Mini-net	Colrain, Griswold Memorial Library
C/W MARS	Mini-net	Cooley Dickinson Hospital, Medical Library
C/W MARS	Mini-net	Dalton Free Public Library
C/W MARS	Mini-net	Deerfield, Tilton Library
C/W MARS	Mini-net	Douglas, Simon Fairfield Public Library
C/W MARS	Mini-net	Dudley, Pearle L. Crawford Memorial Library
C/W MARS	Mini-net	East Brookfield Public Library
C/W MARS	Full	East Longmeadow Public Library
C/W MARS	Full	Easthampton, Emily Williston Memorial Library
C/W MARS	Mini-net	Egremont Free Library
C/W MARS	Full	Elms College, Alumnae Library
C/W MARS	Mini-net	Erving Public Library
C/W MARS	Full	Fitchburg Public Library
C/W MARS	Mini-net	Florida Free Library
C/W MARS	Full	Gardner, Levi Heywood Memorial Library
C/W MARS	Full	Grafton Public Library
C/W MARS	Mini-net	Granby Free Public Library
C/W MARS	Mini-net	Granville Public Library
C/W MARS	Full	Great Barrington, Mason Library
C/W MARS	Full	Greenfield Community College, Library
C/W MARS	Full	Greenfield Public Library
C/W MARS	Mini-net	Hadley, Goodwin Memorial Library
C/W MARS	Mini-net	Hampden Free Public Library
C/W MARS	Full	Harvard Public Library
C/W MARS	Mini-net	Hatfield Public Library
C/W MARS	Mini-net	Heath Free Public Library
C/W MARS	Full	Holden, Gale Free Library
C/W MARS	Mini-net	Holland Public Library
C/W MARS	Full	Holyoke Community College Library
C/W MARS	Full	Holyoke Public Library
C/W MARS	Mini-net	Hopedale, Bancroft Memorial Library
C/W MARS	Full	Hopkinton Public Library
C/W MARS	Mini-net	Hubbardston Public Library
C/W MARS	Full	Hudson Public Library
C/W MARS	Mini-net	Lancaster, Thayer Memorial Library
C/W MARS	Mini-net	Lee Library Association

Network	Түре	MEMBER NAME
C/W MARS	Mini-net	Leicester Public Library
C/W MARS	Full	Lenox Library Association
C/W MARS	Full	Leominster Public Library
C/W MARS	Mini-net	Leverett Library
C/W MARS	Full	Longmeadow, Richard Salter Storrs Library
C/W MARS	Full	Ludlow, Hubbard Memorial Library
C/W MARS	Mini-net	Lunenburg Public Library
C/W MARS	Full	MA College of Liberal Arts, Eugene L. Freel Library
C/W MARS	Full	Marlborough Public Library
C/W MARS	Mini-net	Mendon, Taft Public Library
C/W MARS	Full	Milford Town Library
C/W MARS	Full	Millbury Public Library
C/W MARS	Mini-net	Millville Free Public Library
C/W MARS	Mini-net	Monson Free Library and Reading Room Association
C/W MARS	Mini-net	Montague Public Libraries, Carnegie Public Library
C/W MARS	Mini-net	Monterey Library
C/W MARS	Full	Mount Wachusett Community College
C/W MARS	Mini-net	New Marlborough Town Library
C/W MARS	Mini-net	New Salem Public Library
C/W MARS	Full	North Adams Public Library
C/W MARS	Mini-net	North Brookfield, Haston Free Public Library
C/W MARS	Full	Northampton, Forbes Library
C/W MARS	Full	Northampton, Lilly Library
C/W MARS	Full	Northborough Free Library
C/W MARS	Full	Northbridge, Whitinsville Social Library
C/W MARS	Mini-net	Northfield, Dickinson Memorial Library
C/W MARS	Mini-net	Orange, Wheeler Memorial Library
C/W MARS	Mini-net	Otis Library and Museum
C/W MARS	Full	Oxford Free Public Library
C/W MARS	Full	Palmer Public Library
C/W MARS	Mini-net	Paxton, Richards Memorial Library
C/W MARS	Full	Pepperell, Lawrence Library
C/W MARS	Mini-net	Petersham Memorial Library
C/W MARS	Full	Pittsfield, Berkshire Athenaeum
C/W MARS	Mini-net	Princeton Public Library

NETWORK	Түре	MEMBER NAME
C/W MARS	Full	Quinsigamond Community College
C/W MARS	Mini-net	Richmond Free Public Library
C/W MARS	Mini-net	Rowe Town Library
C/W MARS	Mini-net	Sheffield, Bushnell-Sage Library
C/W MARS	Mini-net	Shelburne Falls, Arms Library
C/W MARS	Mini-net	Shelburne Free Public Library
C/W MARS	Mini-net	Shirley, Hazen Memorial Library
C/W MARS	Full	Shrewsbury Free Public Library
C/W MARS	Mini-net	Shutesbury, M.N. Spear Memorial Library
C/W MARS	Full	South Hadley Public Library
C/W MARS	Mini-net	Southampton, Edwards Public Library
C/W MARS	Mini-net	Southborough Public Library
C/W MARS	Full	Southbridge, Jacob Edwards Library
C/W MARS	Mini-net	Southwick Public Library
C/W MARS	Full	Spencer, Richard Sugden Public Library
C/W MARS	Full	Springfield City Library
C/W MARS	Full	Springfield Technical Community College Library
C/W MARS	Full	State Library of Massachusetts Library
C/W MARS	Mini-net	Sterling, Conant Public Library
C/W MARS	Mini-net	Stockbridge Library Association
C/W MARS	Mini-net	Sturbridge, Joshua Hyde Public Library
C/W MARS	Mini-net	Sunderland Public Library
C/W MARS	Mini-net	Sutton Free Public Library
C/W MARS	Mini-net	Templeton, Boynton Public Library
C/W MARS	Mini-net	Townsend Public Library
C/W MARS	Mini-net	Upton Town Library
C/W MARS	Full	Uxbridge Free Public Library
C/W MARS	Mini-net	Wales Public Library
C/W MARS	Mini-net	Ware, Young Men's Library Association
C/W MARS	Mini-net	Warren Public Library
C/W MARS	Mini-net	Warwick Free Public Library
C/W MARS	Full	Webster, Chester C. Corbin Public Library
C/W MARS	Mini-net	Wendell Free Library
C/W MARS	Mini-net	West Boylston, Beaman Memorial Public
C/W MARS	Mini-net	West Brookfield, Merriam-Gilbert Public
C/W MARS	Full	West Springfield Public Library
C/W MARS	Mini-net	West Stockbridge Public Library
C/W MARS	Mini-net	West Warren Library Association

Network	Түре	MEMBER NAME	
C/W MARS	Full	Westborough Public Library	
C/W MARS	Full	Westfield Athenaeum	
C/W MARS	Mini-net	Westhampton Public Library	
C/W MARS	Mini-net	Westminster, Forbush Memorial Library	
C/W MARS	Mini-net	Whately, S. White Dickenson Memorial Library	
C/W MARS	Full	Wilbraham Public Library	
C/W MARS	Mini-net	Williamsburg, Meekins Library	
C/W MARS	Mini-net	Williamstown, David & Joyce Milne Public	
C/W MARS	Mini-net	Winchendon, Beals Memorial Library	
C/W MARS	Full	Worcester Public Library	
	FENW	AY LIBRARIES ONLINE	
FLO	Full	Emerson College	
FLO	Full	Emmanuel College, Cardinal Cushing Library	
FLO	Full	Lesley University, Ludcke Library	
FLO	Full	Massachusetts College of Art, Morton R. Godine Library	
FLO	Full	Massachusetts College of Pharmacy and Health Sciences, Henrietta DeBenedictis Library	
FLO	Full	Museum of Fine Arts, William Morris Hunt Memorial Library	
FLO	Full	New England College of Optometry, NE College of Optometry Library	
FLO	Full	New England Conservatory of Music, Harriet M. Spaulding Library	
FLO	Full	Wentworth Institute of Technology, Alumni Library	
FLO	Full	Wheelock College	
METRO BOSTON LIBRARY NETWORK			
MBLN	Full	Boston Public Library	
MBLN	Full	Chelsea Public Library	
MBLN	Full	Malden Public Library	
MBLN	Full	State Transportation Library	
MINUTEMAN LIBRARY NETWORK			
MLN	Full	Acton Memorial Library	
MLN	Full	Arlington, Robbins Library	
MLN	Full	Ashland Public Library	
	1		

NETWORK	Түре	MEMBER NAME
MLN	Full	Bedford Free Public Library
MLN	Full	Belmont Public Library
MLN	Full	Brookline Public Library
MLN	Full	Cambridge Public Library
MLN	Full	Concord Free Public Library
MLN	Full	Dean College, E. Ross Anderson Library
MLN	Full	Dedham Public Library
MLN	Full	Dover Town Library
MLN	Full	Framingham Public Library
MLN	Full	Framingham State University, Henry Whittemore Library
MLN	Full	Franklin Public Library
MLN	Full	Holliston Public Library
MLN	Full	Lasell College, Brennan Library
MLN	Full	Lexington, Cary Memorial Library
MLN	Full	Lincoln Public Library
MLN	Full	Massachusetts Bay Community College, Perkins Library
MLN	Full	Maynard Public Library
MLN	Full	Medfield Memorial Library
MLN	Full	Medford Public Library
MLN	Full	Medway Public Library System
MLN	Full	Millis Public Library
MLN	Full	Mount Ida College, Wadsworth Library
MLN	Branch	Natick, Bacon Free Library
MLN	Full	Natick, Morse Institute Library
MLN	Full	Needham Free Public Library
MLN	Full	Newton Free Library
MLN	Full	Norwood, Morrill Memorial Library
MLN	Full	Pine Minor College, Annenberg Library
MLN	Full	Regis College Library
MLN	Full	Sherborn Library
MLN	Full	Somerville Public Library
MLN	Full	Stow, Randall Library
MLN	Full	Sudbury, Goodnow Public Library
MLN	Full	Waltham Public Library
MLN	Full	Watertown Free Public Library
MLN	Full	Wayland Free Public Library

NETWORK	Түре	MEMBER NAME
MLN	Full	Wellesley Free Library
MLN	Full	Weston Public Library
MLN	Full	Westwood Public Library
MLN	Full	Winchester Public Library
MLN	Full	Woburn Public Library
MH	ERRIMACK V	ALLEY LIBRARY CONSORTIUM
MVLC	Full	Amesbury Public Library
MVLC	Full	Andover, Memorial Hall Library
MVLC	Full	Billerica Public Library
MVLC	Full	Boxford Town Library
MVLC	Full	Burlington Public Library
MVLC	Full	Carlisle, Gleason Public Library
MVLC	Full	Chelmsford Public Library
MVLC	Full	Dracut, Moses Greeley Parker Memorial Library
MVLC	Full	Dunstable Free Public Library
MVLC	Full	Essex, T.O.H.P. Burnham Free Library
MVLC	Full	Georgetown, Peabody Library
MVLC	Full	Groton Public Library
MVLC	Full	Groveland, Langley Adams Library
MVLC	Full	Hamilton-Wenham Public Library
MVLC	Full	Haverhill Public Library
MVLC	Full	Ipswich Public Library
MVLC	Full	Lawrence Public Library
MVLC	Full	Littleton, Reuben Hoar Library
MVLC	Full	Lowell, Samuel S. Pollard Memorial Library
MVLC	Full	Manchester-by-the-Sea Public Library
MVLC	Full	Merrimac Public Library
MVLC	Full	Methuen, Nevins Memorial Library
MVLC	Full	Middleton, Flint Public Library
MVLC	Full	Newbury Town Library
MVLC	Full	Newburyport Public Library
MVLC	Full	North Andover, Stevens Memorial Library
MVLC	Full	North Reading, Flint Memorial Library
MVLC	Full	Rockport Public Library
MVLC	Full	Rowley Public Library
MVLC	Full	Salisbury Public Library
MVLC	Full	Tewksbury Public Library

NETWORK	Түре	MEMBER NAME
MVLC	Full	Topsfield Town Library
MVLC	Full	Tyngsborough Public Library
MVLC	Full	West Newbury, G. A. R. Memorial Library
MVLC	Full	Westford, J. V. Fletcher Library
MVLC	Full	Wilmington Memorial Library
]	NORTH OF I	BOSTON LIBRARY EXCHANGE
NOBLE	Full	Beverly Public Library
NOBLE	Full	Bunker Hill Community College
NOBLE	Full	Danvers, Peabody Institute Library
NOBLE	Full	Endicott College, Diane M. Halle Library
NOBLE	Full	Everett, Parlin Memorial Library
NOBLE	Full	Gloucester Lyceum & Sawyer Free Library
NOBLE	Full	Gordon College, Jenks Library
NOBLE	Full	Lynn Public Library
NOBLE	Full	Lynnfield Public Library
NOBLE	Full	Marblehead, Abbot Public Library
NODI E	Ai	Massachusetts Board of Library
NOBLE	Associate	Commissioners
NOBLE	Full	Melrose Public Library
NOBLE	Full	Merrimack College, McQuade Library
NOBLE	Full	Middlesex Community College
NOBLE	Associate	Montserrat College of Art, Paul M. Scott
		Library
NOBLE	Full	North Shore Community College
		Northern Essex Community College,
NOBLE	Full	Bentley Library
NOBLE	Full	Peabody, Peabody Institute Library
NOBLE	Full	Phillips Academy, Oliver Wendell Holmes
		Library
NOBLE	Full	Reading Public Library
NOBLE	Full	Revere Public Library
NOBLE	Full	Salem Public Library
		Salem State University, Frederick E. Berry
NOBLE	Full	Library and Learning Commons
NOBLE	Full	Saugus Public Library
NOBLE	Full	Stoneham Public Library
NOBLE	Full	Swampscott Public Library
NOBLE	Full	Wakefield, Lucius Beebe Memorial Library
NOBLE	Full	Winthrop Public Library

Network	Түре	MEMBER NAME
	OLD COI	LONY LIBRARY NETWORK
OCLN	Full	Abington Public Library
OCLN	Full	Avon Public Library
OCLN	Full	Braintree, Thayer Public Library
OCLN	Full	Brockton Public Library System
OCLN	Full	Canton Public Library
OCLN	Full	Cohasset, Paul Pratt Memorial Library
OCLN	Full	Duxbury Free Library
OCLN	Full	Eastern Nazarene College, Nease Library
OCLN	Full	Hanover, John Curtis Free Library
OCLN	Full	Hingham Public Library
OCLN	Full	Holbrook Public Library
OCLN	Full	Hull Public Library
OCLN	Full	Kingston Public Library
OCLN	Full	Marshfield, Ventress Memorial Library
OCLN	Full	Massasoit Community College
OCLN	Full	Milton Public Library
OCLN	Full	Norwell Public Library
OCLN	Full	Plymouth Public Library
OCLN	Full	Quincy College
OCLN	Full	Quincy, Thomas Crane Public Library
OCLN	Full	Randolph, Turner Free Library
OCLN	Full	Rockland Memorial Library
OCLN	Full	Sandwich Free Public Library
OCLN	Full	Scituate Town Library
OCLN	Full	Sharon Public Library
OCLN	Full	Stoughton Public Library
OCLN	Full	Walpole Public Library
OCLN	Full	Weymouth Public Libraries
OCLN	Full	Whitman Public Library
		SAILS, INC.
SAILS	Full	Acushnet, Russell Memorial Library
		Anna Ware Jackson Library Media Center,
SAILS	Full	Plainville
SAILS	Full	Attleboro High School
SAILS	Full	Attleboro Public Library
SAILS	Full	B.M.C. Durfee High School, Ambrose
		Keeley Library
SAILS	Full	Beatrice H. Wood Elementary School

NETWORK	Түре	MEMBER NAME
		Library, Plainville
SAILS	Full	Berkley Public Library
SAILS	Full	Bridgewater Public Library
SAILS	Full	Bristol Community College
SAILS	Full	Cardinal Spellman High School
SAILS	Full	Carver Public Library
SAILS	Full	Dartmouth Public Libraries
SAILS	Full	Delaney Elementary School, Wrentham
SAILS	Full	Dighton Public Library
SAILS		Dr. Kevin M. Hurley Middle School
SAILS	Full	Library, Seekonk
SAILS	Full	East Bridgewater Central School
SAILS	Full	East Bridgewater Jr/SR High School,
SAILS	Tun	Library
SAILS	Full	East Bridgewater Public Library
SAILS	Full	Easton, Ames Free Library of Easton, Inc.
SAILS	Full	Fairhaven, Millicent Library
SAILS	Full	Fall River Public Library
SAILS	Full	Foxborough High School
SAILS	Full	Foxborough, Boyden Library
SAILS	Full	Freetown, James White Memorial Library
SAILS	Full	George R. Martin Elementary School,
SAILS	Tun	Seekonk
SAILS	Full	Gordon Mitchell Middle School, East
		Bridgewater
SAILS	Full	H. Olive Day Elementary School, Norfolk
SAILS	Full	Halifax, Holmes Public Library
SAILS	Full	Hanson Public Library
SAILS	Full	John J. Ahern Middle School, Foxborough
SAILS	Full	Keith Middle School, New Bedford
SAILS	Full	Kennedy Freeman Elementary School,
		Norfolk
SAILS	Full	Lakeville Free Public Library
SAILS	Full	Mansfield Public Library
SAILS	Full	Marion, Elizabeth Taber Library
SAILS	Full	Massachusetts Maritime Academy, ABS
		Information Commons
SAILS	Full	Mattapoisett Free Public Library
SAILS	Full	Middleborough Public Library

NETWORK	Түре	MEMBER NAME
		Mildred H. Aitken Elementary School,
SAILS	Full	Seekonk
SAILS	Full	New Bedford Free Public Library
SAILS	Full	New Bedford High School
SAILS	Full	Norfolk Public Library
SAILS	Full	Normandin Middle School, New Bedford
CAHC	Full	North Attleborough, Richards Memorial
SAILS		Library
SAILS	Full	Norton Public Library
SAILS	Full	Pembroke Public Library
SAILS	Full	Plainville Public Library
SAILS	Full	Plympton Public Library
SAILS	Full	Raynham Public Library
SAILS	Full	Rehoboth, Blanding Free Public Library
SAILS	Full	Rochester, Joseph H. Plumb Memorial
SAILS		Library
SAILS	Full	Roderick Elementary School, Raymond
SAILS	Full	Library, Wrentham
SAILS	Full	Roosevelt Middle School, New Bedford
SAILS	Full	Seekonk High School
SAILS	Full	Seekonk Public Library
SAILS	Full	Somerset Berkley Regional High School
SAILS	Full	Somerset Public Library
SAILS	Full	Southeastern Regional Vocational-Technical
SAILS		School, Easton
SAILS	Full	Swansea Free Public Library
SAILS	Full	Taunton Public Library
SAILS	Full	Wareham Free Library
SAILS	Full	West Bridgewater Public Library
SAILS	Full	Westport Free Public Library
SAILS	Full	Wrentham, Fiske Public Library